#### Queen Sirikit National Institute of Child Health www.childrenhospital.go.th



# Breastfeeding Situation in Thailand

Siraporn Sawasdivorn M.D., Thai National Breastfeeding Conference June 5-8, Miracle Grand Smart Breastfeeding Smart Citizen

## Siraporn Sawasdivorn M.D., Ped



Edu.

M.D. : Siriraj Medical School , Mahidol University Ped : Children Hospital, DMS, MOPH

- Cert. Lactation Management Education (Wellstart USA.)
- Cert. Breastfeeding: Practice and Policy (International Institution of Child Health UK.)
- Cert. : Hubert H. Humphrey Fellowship Program, Emory U. USA. (1994-1995)
- **Past** Head Social Pediatrics Section QSNICH)
  - **GP** : Mukdaharn Hospital
  - Ped. : Mahasarakham , Yasothorn and Nakornsawan Hospital Board member : Pediatric Society of Thailand
  - **Secretary General : Thai Breastfeeding Center**

#### **Present**

- Director Queen Sirikit National Institute of Child Health
- Vice President Thai Breastfeeding Center Foundation
- Vice Prsesident Thai Medical Women Association of Thailand
- Board Committee Child Health Supervision, the Royal College of Pediatrician of Thailand

- Started working as a pediatrician in 1985, queuing formula in the nursery ward for an exchange of donation for medical equipment was accepted. Therefore, a lot of free formula sample both in the hospital and private practice were popular.
- After realizing breastfeeding has much impact to child health, since 1992, free formula was banned except for some special cases. And turned herself support breastfeeding in various ranges of hospitals and communities ,along with colleagues and breastfeeding friends with the confidence of

#### **Smart Breastfeeding Smart Citizen**



## **Overview**



ข้อมูลใช้ประกอบการนำเสนอ 29 พ.ย. 55

# **Thailand Overview**

Population	69.5 million	*2011
GDP (Gross Domestic Product)	3.45 trillion USD	*2011
Total health expenditure (THE) as % of GDP	4.06%	*2011
Public expenditure ratio of THE	75%	*2011
THE per capita ( current rate)	202 USD	*2011
Life expectancy at birth, total population	74 years	*2011
Hospital beds per 1,000 people	2.1 hospital beds per1,000 people*2010	

Source: \* World Bank. World development indicators [online database]. Washington DC: World Bank; 2011 (http://data.worldbank.org/country/thailand, accessed 30 April 2013).

Jan 22, 2013

# **Thailand Child Health Indicators**

General data		year report
Neonatal mortality rate (per 1000 live births)	8	2009
Infant mortality rates (per 1000 live births)	12	2009
Under 5 mortality rates (per 1000 live births)	14	2009
% of Children suffering from LBW	9	2005-2009
% of Children under 5 suffering from underweight (Moderate and severe)	9	2003-2009
% of population using improved drinking water sources (rural urban, 2006)	98	
*Maternal mortality rate (per 100,000 live births)	48	2012
Delivery care coverage (%):		2005-2009
Skilled attendant at birth	97	
Institutional delivery	97	
Antenatal visits for woman (at least once)	98	



## **Breastfeeding Milestones**



ข้อมูลใช้ประกอบการนำเสนอ 29 พ.ย. 55

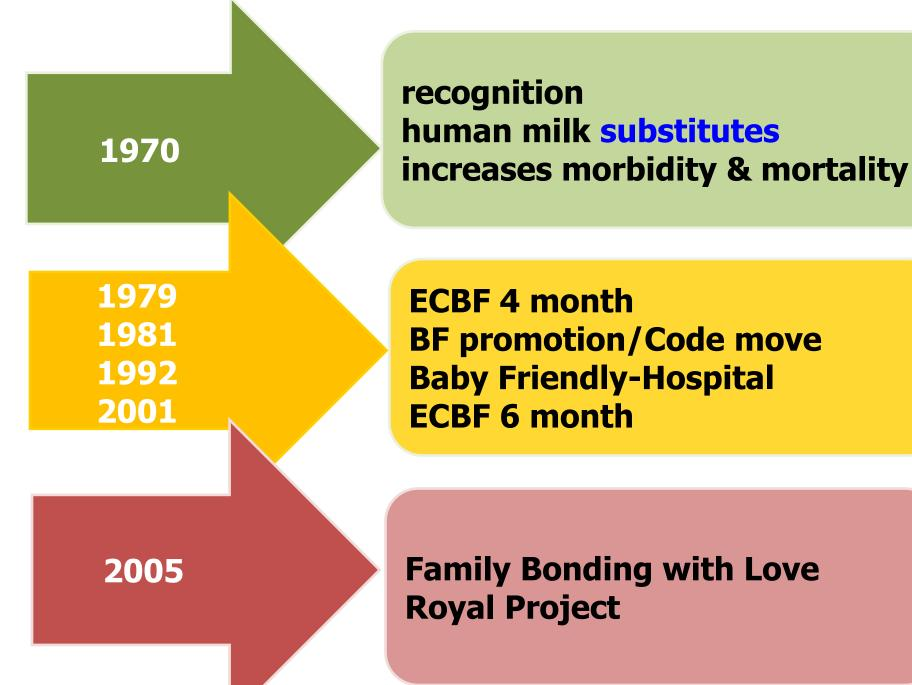
1970-2005

## Milestones of Activities (1)

#### Recognition benefit of BF

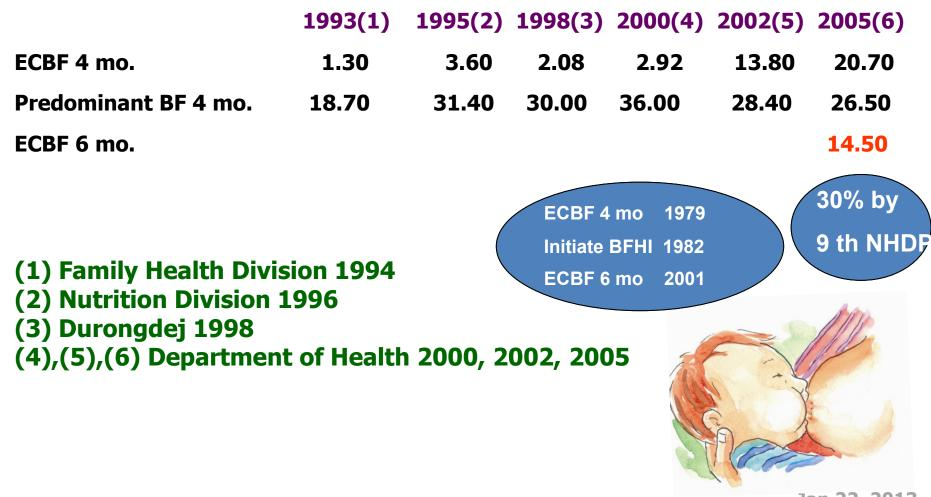
SF promotion	1979
The Code of Marketing 1	1981 WHA 38.22
The code of Marketing 2	1984
<ul> <li>National BF project- BFHI</li> <li>End donation infant formula in all government hospitals</li> </ul>	1992 1993
Maternal leave to 90 days	1995
The Code of Marketing 3	1995
Most of the government hospitals are BFHI 98.4% (792/ )	1997
Mother support group	1997
Initiation of health center support group	1997
BF book for health personnel by Ped. society	2001
Recommendation of ECBF 6 mo	2003
Initiation of lactation clinic	2003
Thai Breastfeeding Center (TBC)	2004
Initiation of Breastfeeding corner	2005
One million BF book (Brain Base Learning Project)	2005
Family love bonding Royal project	2005
Initiation of National Breastfeeding Conference	2005 Jan 22, 20

1970



Jan 22, 2013

## **Reports** (1993-2005)

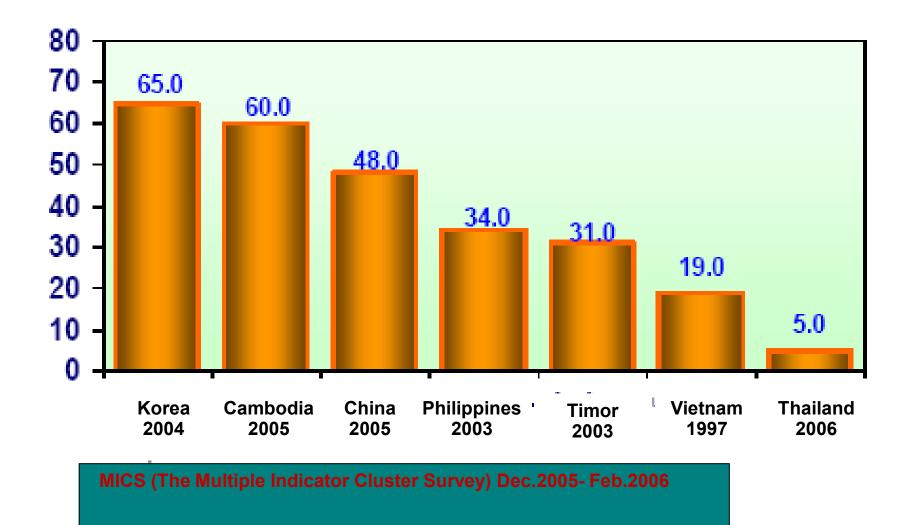


Jan 22, 2013

## **Breastfeeding indictors in 2006**

#### **Data 2006 (MICS)** # Birth 809,400 % not breastfed ever 15.0 85.0 ????) (% ever breastfed % fully breastfed at 1 mo 11.0 7.6 % fully breastfed at 3 mo. % fully breastfed at 6 mo. 5.4 % partially breastfed at 6-9 mo. 43.6 % partially breastfed at 12-15 mo. 31.6 % partially breastfed at 20-23 mo. 18.7 MICS (The Multiple Indicator Cluster Survey) Dec.2005- Feb.2006 Natio

## ECBF at 6 mo. rate



## Points from 1970-2005

## Periodic report ,

- Various data sources
- BFHI existing
- Low BF rate in initiation & ECBF
- Maternity leave implementation??
- Active promotion of formula

## **Activities Reviews**

- Scattered activities
- Top down policy
- Not enough participation from the community
- Not enough integrated
- In adequate support
  - In the hospital
  - At home
  - In community
- Not enough academic authority involvement
- Aggressive formula marketing

· 2006-2013

# Milestones of Activities (2)

٨	Initiate systematic Sub-District Breastfeeding support	2006
٨	Thai Breastfeeding Website	2006
٨	Breastfeeding Literature Review	2007
٨	Breastfeeding Digital Library	2010
٨	Strong Online Mother Support Group	2010
٨	Thai Breastfeeding Atlas	2012
٨	Paternal Leave Legislation	2012
٨	Breastfeeding Curriculum for Medical School	2012
٨	Breastfeeding by SMS	<b>2013</b>
٨	Launch Result Research " Health Outcome ECBF 6 mo"	2013
٨	Initiation of Breastfeeding Sick Baby Project	<b>2013</b>

## **Critical Movements**


- Sub district BF support under the Royal Family Bonding with Love Project
- Networks involvement
- Understand interest by generation
- Well establishment of Thai Health Fund and Thai Breastfeeding Center
- Strong Policy from both global and government

## Family bonding with love project ``สายใยรักแห่งครอบครัว"

" אאווא האנכיצה אאוו הצובר עראי איז הענא האוואה ערא איז האין אוואא ค่าขวัญพระราชทานจาก สมเด็จพระบรมโอรลามีราชฯ สยามมกุฎราชกุมา:

## His Royal Highness Prince Vachiralongkorn hand writing endorsement

นมแม่ คือ หยดแรกของสายใยรักแห่งครอบครัว



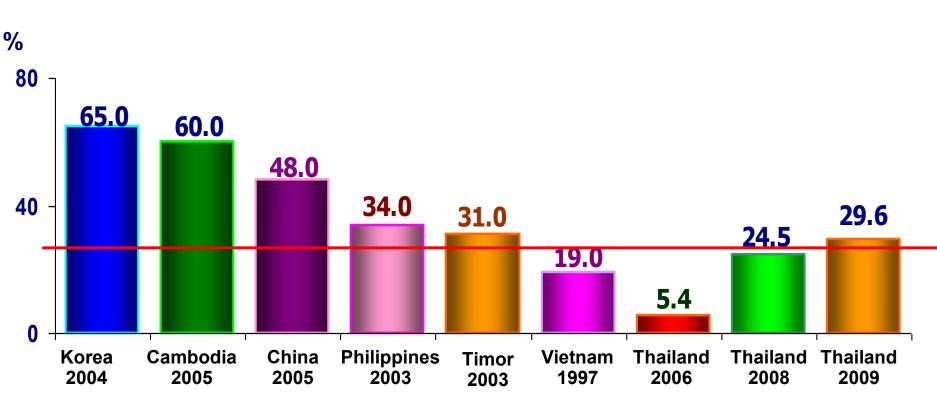
สถาบันสุขภาพเด็กแห่งขาติมหาราชินี 420/8 ถ.ราชวิถี เขตราชเทวี กทม. 10400 โทรศัพท์ 02-354-8404, 02-354-8333 ต่อ 5220 โทรสาร 02-354-8409

🚱 😳 🤩 🏠 💷 🔬 遵 🕉 🚈

# Family bonding with love project 2005-2008



### National ECBF at 6 mo. rate 2004-2009



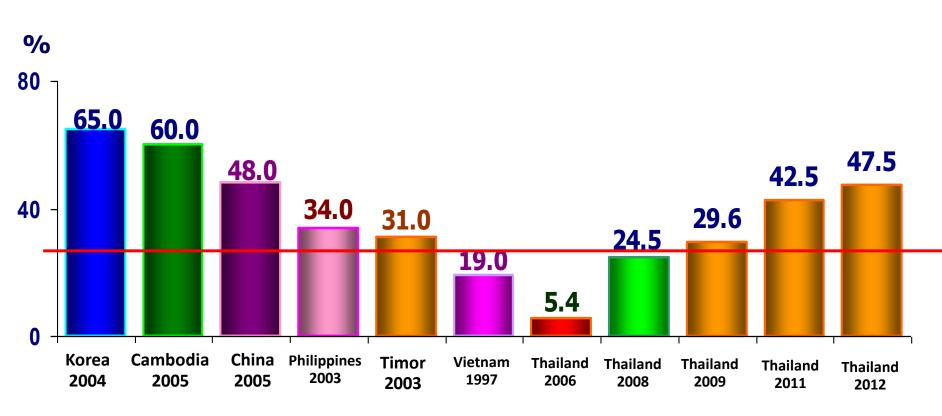
2008-2009

Data from Family bonding with love project

MICS (The Multiple Indicator Cluster Survey) Dec.2005- Feb.2006

#### Survey 43,400 Thai households

### National ECBF at 6 mo. rate Up to 2012



2008-2012

Data from Family bonding with love project

MICS (The Multiple Indicator Cluster Survey) Dec.2005- Feb.2006

#### Survey 43,400 Thai households

#### ECBF 6 mo.rate in 6 special 2007-2008 implemented areas

	2007	2008
<ul> <li>Nakornrachasema<sup>1</sup></li> </ul>	84.4 (119/141)	
Khonkaen <sup>2</sup>		43.04 (760/1,390)
Chiengmai		54.50 (45/82)
Chanthaburi	88.6% (70/79)	88.6% (47/53)
Nakhonsrithammarat	92%	
<ul> <li>Mahasarakam</li> </ul>	44.6% (1,398/3,134)	55.79% (795/1,425)
	Possible if appropriate approach according to the contexts	
	Different areas Different Strategies	
<sup>1</sup> Bulletin of the Department of Medical TBC Annual Report 2007 & 2008	Service Vol.32 No.2 April-June 2007	Ian 22, 2013

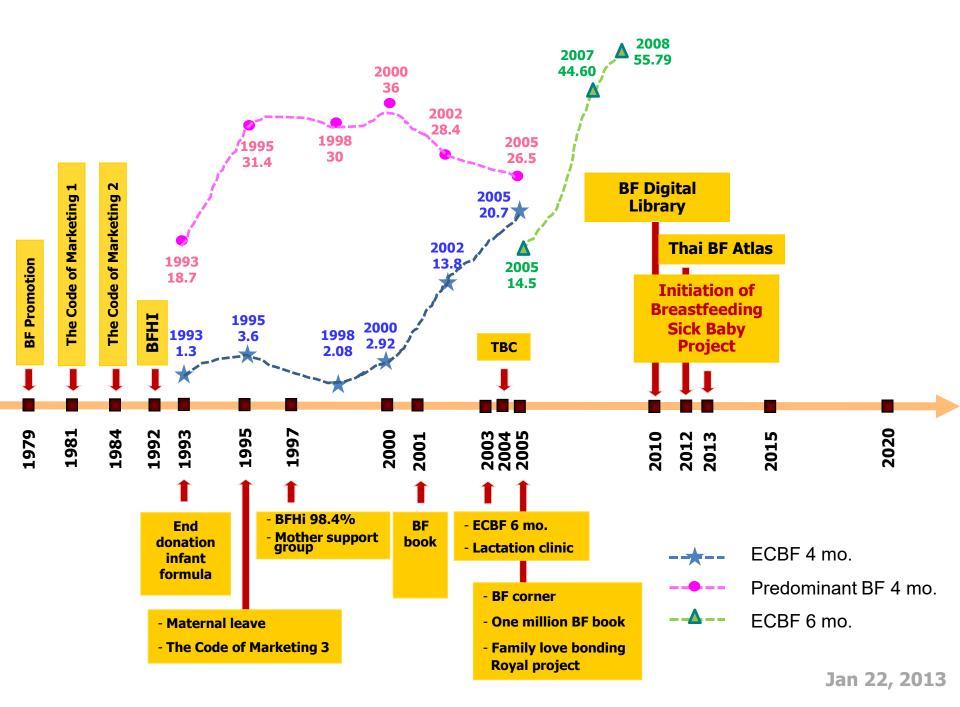
<sup>2</sup> Bulletin of the Department of Medical Service Vol.32 No.2 April-June 2007 P.156

Jan 22, 2013

#### Percentage

- Mahasarakham Hospital 71.1
- Health Center Region 6, Khonkan 54.8
- Maharaj Nakhonsrithammarat Hosp. 49.4
- Health Center Region 10, Chiengmai 45.7
- Srinakharindh Hosp., Khonkan U.
   38.3

5 by 11 Hospitals involved in Kusuma Chusilp, M.D. et al. Health Outcome of Exclusive Breastfeeding among Thai Children : the First Cohort Study . 2010-2011



## **Coming just last year**

# Strong Policy from both global and government

- **1. Every Woman Every Child Project**
- 2. Good Child Health by THREE (Physical Health /IQ /EQ)
- 3. New Approach P&P and Service Plan Policy

## "Every Woman, Every Child" EWEC

**Supports MDGs to reduce maternal and infant mortality rate** 

- Service quality of maternal and infant during pregnancy and after delivery
- Increase the rate of giving exclusive breastfeeding for 6 months from 20% to 60%
- Reduce the low birth weight rate from 8.7% to 7% under "Family Bonding with Love" Project"

## Note: selected issues only related to BF

# "Good Child Health by THREE" Project

**Supports by 8 ministries and UNICEF** 

#### Guidelines

- Take care of the mother and the baby during pregnancy up to post delivery
- Provide information for parents
- ECBF 6 months
- Early check up dysfunction for early prevention & rehabilitation
- Improve day care center to foster good child development care up to 20 000 centers.

## **Quality of Hospitals**

Project	Health Promotion Centers (12)		Regional Hospitals (25)		Provincial Hospitals (73)		Community Hospitals (730)	
	No.	(%)	No.	(%)	No.	(%)	No.	(%)
Safe Motherhood hospitals	11	91.7	25	100	69	98.6	623	85.3
Baby Friendly Hospital Initiatives	11	91.7	25	100	73	100	674	93
Parental Schools	10	83.3	11	44	42	60	281	38.5
Health promoting Hospitals	12	100	20	80	58	82.9	620	84.9
Lactation Clinics	8	66.6	15	60	40	57.1	232	31.8

Source : Bureau of Health Promotion, DOH 2008

## **Delivery mode**

	2011	2012
Normal Labor	71.8	71.2
· C/S	24.7	25.7
• V/E	3.2	3.0
• F/E	0.3	0.3

# NHSO database2011birth number409,9882012birth number420,316

# C/S Note

	2011	2012		
	UC CVS SS	UC CVS SS		
Provincial. & Regional H	40.9	41.4		
UHOSTNET H.	37.9	36.0		
Private H.	36.8	39.2		

Teenage Pregnancy

### 2009 Teen Py (<20 Y) 106,726 13.5 % of Pregnant women



## **Current Global Exclusive Breastfeeding Rate**



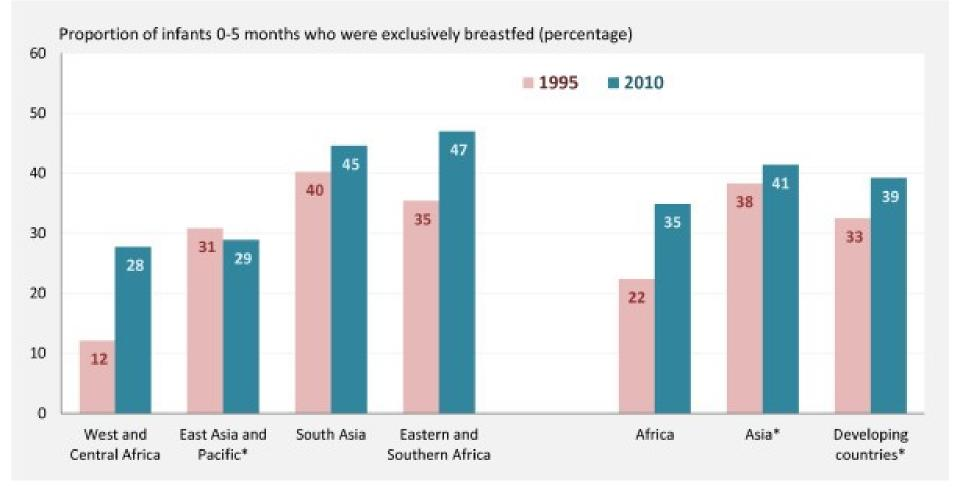
ข้อมูลใช้ประกอบการนำเสนอ 29 พ.ย. 55

# Situation of breastfeeding in the world

Countries or territories	Exclusive Breastfeeding Rate (< 4 months)	Exclusive Breastfeeding Rate (< 6 months)	Timely Complementary Feeding Rate (6-9 months)	Continued Breastfeeding Rate (12-15 months)	Continued Breastfeeding Rate (20-23 months)
Sub-Saharan Africa	37	30	67	84	53
Eastern/Southern Africa	49	41	69	76	58
Western/Central Africa	25	20	65	91	48
Middle East and North Africa	36	29	60	55	23
South Asia	40	38	45	90	69
East Asia and Pacific	63	44	44	56	27
Latin America and Caribbean	-	-	45	48	26
CEE/CIS	29	22	45	60	26
Industrialized countries	-	-	-	-	-
Developing countries	45	36	51	73	46
Least developed countries	41	34	63	86	65
World	45	36	51	73	46

Resource ; UNICEF GLOBAL DATABASE ON BREASTFEEDING INDICATORS as of March 2006

## **Global trends in exclusive BF**



Int Breastfeed J. 2012; 7: 12. Published online 2012 September 28 PMCID: PMC3512504

Jan 22, 2013

# ECBF 6 months increase by 50%

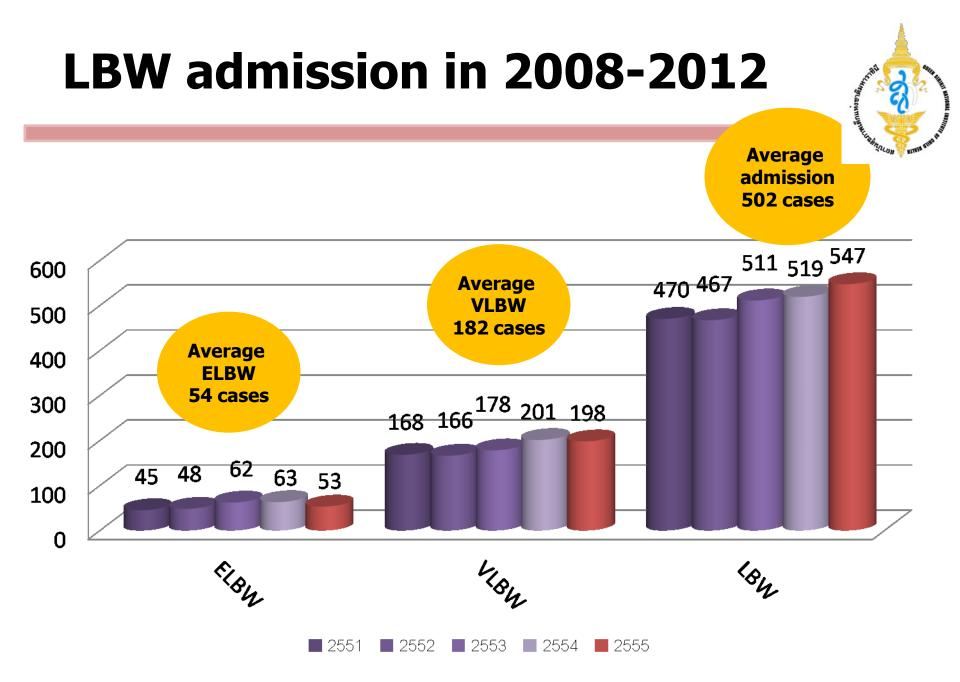
#### by the year 2025

### **Currently the global rate is 37%, 26 countries already achieved**

Report in 65 the WHA

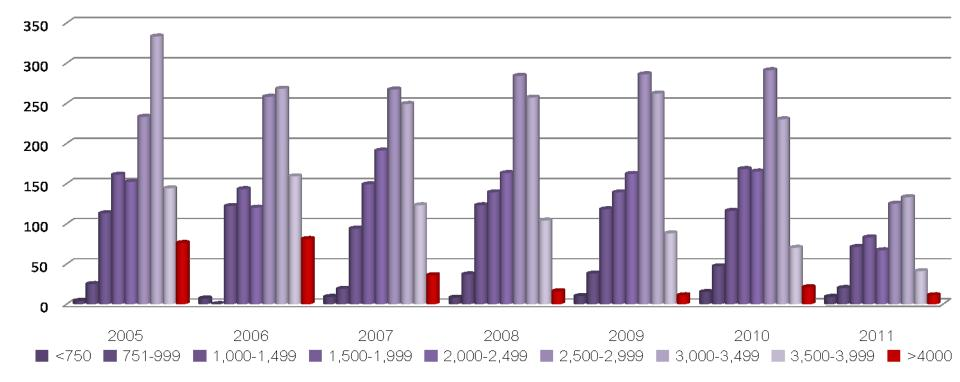
### Data from QSNICH Neonatology Center of Excellence

#### Total admission in 2008-2012 LIRBARALUR HITVIN **Average** admission **1127 cases Average** Inborn 722 cases **Average** Outborn 404 cases Inborn Outborn Total



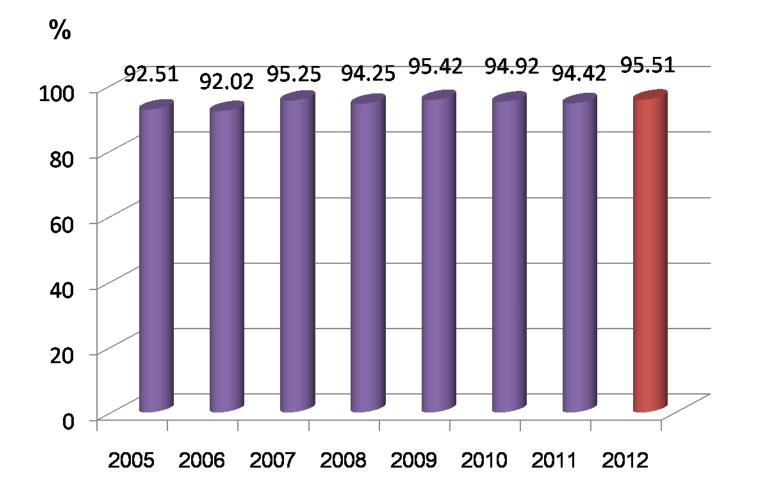
### Birth weight of admitted cases in 2005-2010 (6m)



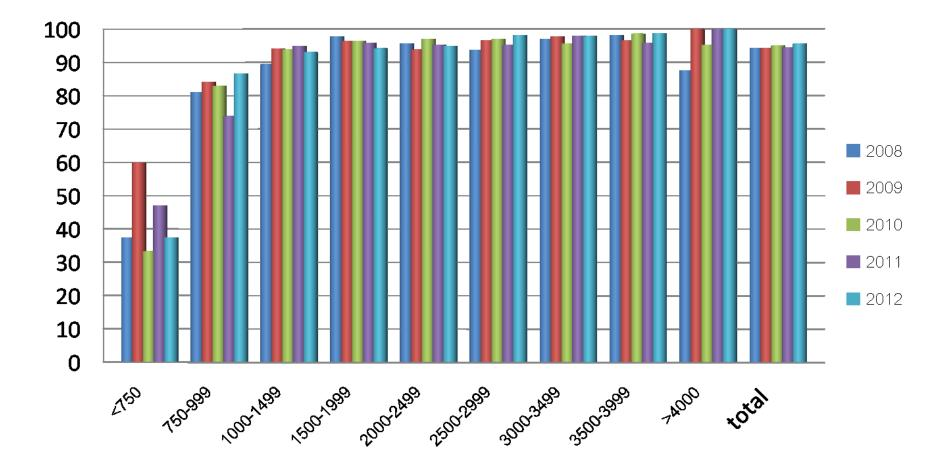


#### Total Survival Rate 2005-2012





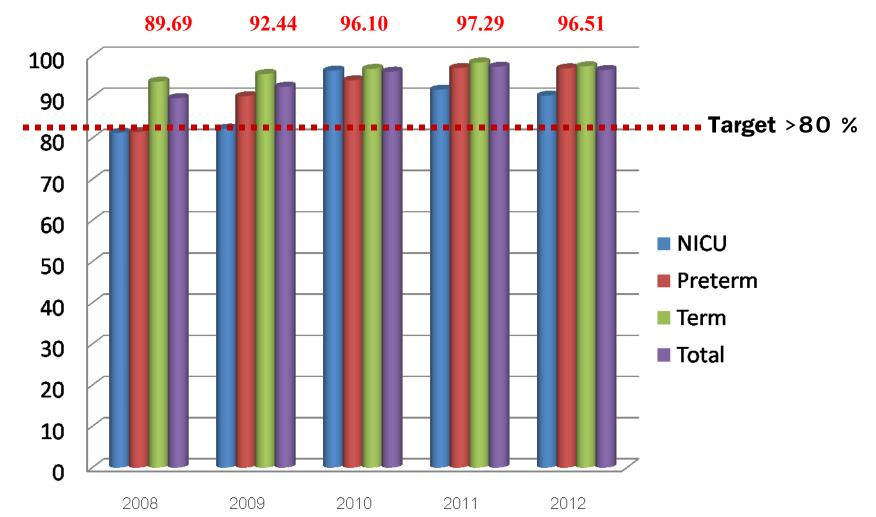
### Survival rate 2008-2012 by BW



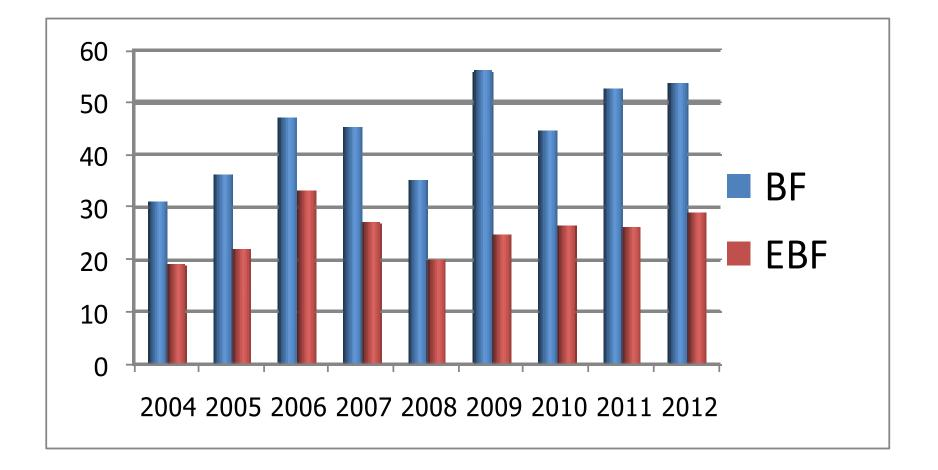


# Breast milk in Sick Baby 2008-2012





## Breastfeeding and ECBF rate at age 4-6 m. (2004-2010)



#### BF Consultation 2003–2011



Fiscal Year	Number of consultation	
	Lactation Clinic	By Call
Aug 2003 – Sep 2003	122	<b>136</b>
FY 2004	1,118	1,390
FY 2005	4,394	3,774
FY 2006	5,372	6,594
FY 2007	<b>5,086</b>	<b>5,839</b>
FY 2008	5,537	5,055
FY 2009	7,661	<b>5,264</b>
FY 2010	7,025	5,155
FY 2011	7,234	4,751
Total	4,3549	37,778

#### **More Likely Free from Illnesses**



#### Interview by phone call EBF VS Non EBF 2010

	% Free from Illnesses	
	Age 0-3 M	Age 3-6 M
EBF	73.68	67.50
Non EBF	54.55	38.16

